
Print Form(s)	Get PDF File	Go Back	
	Stude	ent Financial Aid 2010-11	
	Stude		
Institution: New Mexico In	stitute of Mining and Tech	nology (187967)	User ID: P1879671
Overview			
	IPEDS Student Financia	al Aid Component Overview	
	Public Acad	demic Reporters	
Welcome to the Student Fin Postsecondary Education		of the U.S. Department of Educatio	n's Integrated

The purpose of the SFA component is to collect information about financial aid provided to various groups of undergraduate students at your institution.

BEFORE YOU BEGIN



Institution: New Mexico Institute of Mining and Technology (187967)

User ID: P1879671

Part A

Part A - Establish Your Groups

Part A establishes the number of students in various groups. Note that the numbers on this screen will be carried forward to other parts of the Student Financial Aid component.

In the fields below, report the number of students in each of the following groups:

Fall 2009 counts reported on last Fall 2009 vear's Fall 2c-.00023.9(A)]T4TJ2-5.(Fall 2009 co9(A)18001 34.14 reW

	 year's Fall &c00023.	9(A)]T4TJ2-5.(Fall 2

Institution: New Mexico Institute of Mining and Technology (187967)

Part C, Page 1

Part C - Enter Financial Aid About Group 2, Page 1

Group 2 students are all full-time, first-time degree/certificate-seeking undergraduate students enrolled in Fall 2009.

In the fields below, report the number of Group 2 students paying in-district, in-state, and out-of-state tuition rates.

Inf	orma	tion from Part A:	stude	ber of ents in 2009	Percentage of total number of undergraduate students in Fall 2009	Percentage of total number of undergraduate students in Fall 2008
01.		up 1 ndergraduate students enrolled in Fall 2009 s number is carried forward from A01.)		1,322		
02.	unde	up 2 time, first-time degree/certificate-seeking ergraduates enrolled in Fall 2009 s number is carried forward from A02.)		255	19	21
	02a.	Of those in Group 2, those who received any Federal Work Study, loans to students, or grant or scholarship aid from the federal government, state/local government, the institution, or other sources known to the institution (This number is carried forward from Part A, Line 02a.)		245	96	95
	02b.	Of those in Group 2, those who received any loans to students or grant or scholarship aid from the federal government, state/local government, or the institution		245	96	
04.	Grou	Group 2 students:		ber of oup 2 dents II 2009	Percentage of Group 2 students in Fall 2009	Percentage of Group 2 students in Fall 2008
	04a. paying in-district tuition rates			0	0	0
	04b. paying in-state tuition rates			204	80	78
	04c. paying out-of-state tuition rates			51	20	22
	04d.	Unknown (calculated value) This value is calculated using the following formula: [02-(04a+04b+04c)]	0		0	0

05a. Federal loans	88	35	405,220	4,605	3,812
05b. Other loans (including private loans)	6	2	33,874	5,646	8,727

You may use the space below to provide context for the data you've reported above. These context notes will be posted on the College Navigator website and should be written to be understood by students and parents. For example, institutions may report here other sources of private aid not included in the categories above.

Institution: New Mexico Institute of Mining and Technology (187967)

Part E

Part E - Enter Financial Aid About Group 4

Group 4 students are full-time, first-time degree/certificate-seeking undergraduates enrolled in Fall 2009 who paid the in-state or in-district tuition rate and received Title IV federal student aid, including federal grants or federal student loans.

Title IV federal student aid includes the following:

- Federal Pell Grant, Federal Supplemental Educational Opportunity Grant (FSEOG), Academic Competitiveness Grant (ACG), National Science and Mathematics Access to Retain Talent Grant (National SMART Grant), Teacher Education Assistance for College and Higher Education (TEACH) Grant
- Federal Work Study
- Federal Perkins Loan, Subsidized Direct or FFEL Stafford Loan, and Unsubsidized Direct or FFEL Stafford Loan

For this part, report:

- Dollar amounts for grants and scholarships from the federal government, state/local government, or the institution. Do not include grants or scholarships from private or other sources (e.g., Rotary Club Scholarships) and do not include loan or Federal Work Study dollar amounts.
- Financial aid received by Group 4 students at any time during the <u>full aid year</u> (academic year 2009–10).

The information you report in this part will be used in Part G to calculate institutional net price by income level.

In the fields below, report the number of Group 4 students and the total amount of aid received by these students with each type of living arrangement.

Inf	ormation from Pa	art A:	2009-2010	2008-2009	2007-2008
01.	in-district tuition r student aid.	o 2, those paying the in-state or ate who received Title IV federal carried forward from Part A, Line 04.)	97	90	
02.	Report the num following living	ber of Group 4 students with the arrangements:			
	02a.	On-campus	85	79	
	02b.	Off-campus (with family)	0	0	
	02c. Off-campus (not with family)		12	11	
	02d.	Unknown (calculated) This value is calculated using the formula: [E01-(E02a+E02b+E02c)]	0	0	


In the fields below, report the number of Group 4 students and the total amount of grant or scholarship aid from the federal government, state/local government, or the institution received by these students by income level.


Note: To assign the income category of the student, use the income that was used by your financial aid office to determine the student's Expected Family Contribution (EFC). For dependent students this will include the parent's adjusted gross income and the student's adjusted gross income. For independent students this will include the student's adjusted gross income.

		2009-2010			2008-09			Available in future years, preloaded			
		Col. 1	Col. 2 g	rant Gro ll 3 16.	3(- f0:l⊤4 6	тр. .609¹25 21т	f 7.92(1-afd in)]⊤ Ç┥₁ᠯ 3ѵ	/)-58 .7688 8 7.9	9(t.5 (f.94 2 6-)2	29 -1.22olla
03.	Income Level	Number of students in Group 4 receiving any Title IV aid in 2009-10	Total dollar amount of grant or	mw [(a96 0 0)·		6-)29 -1.22ollar					

			2009-10			2008-09	
\$0-30,000	25	271,558	10,862	14	132,986	9,499	
\$30,001-48,000	20	192,690	9,635	21	160,480	7,642	
\$48,001-75,000	20	99,304	4,965	26	145,018	5,578	
\$75,001-110,000	18	81,123	4,507	19	80,445	4,234	
\$110,001 and more	14	57,851	4,132	10	47,139	4,714	
Total all income levels	97	702,526	7,243	90	566,068	6,290	

You may use the space below to provide context for the data you've reported above.





User ID: P1879671

Institution: New Mexico Institute of Mining and Technology (187967) Explanation Report

Number	Source	Location	Description	Severity	Accepted
Screen:	Part C, Pa	ige 2			
1	Row: 14 Col: 8	Screen Entry	The average amount of this aid type is outside the expected range when compared to last year's value. Please check the values reported for the number of students and the total amount of aid received, and fix or explain.	Explanation	Yes
Reason:	Entered V	alue is cori	rect	1	
2	Row: 19 Col: 8	Screen Entry	The average amount of this aid type is outside the expected range when compared to last year's value. Please check the values reported for the number of students and the total amount of aid received, and fix or explain.	Explanation	Yes
Reason:	We had m	nore Perkin	s loan money to allocate to students last	year.	
3	Row: 20 Col: 8	Screen Entry The average amount of this aid type is outside the expected range when compared to last year's value. Please check the values reported for the number of students and the total amount of aid received, and fix or explain.		Explanation	Yes
Reason:	Entered V	alue is corr	rect.	·	
Screen:	Part D				
4	Row: 11 Col: 4	Screen Entry	The number entered is outside the expected range when compared with the prior year's value. Please explain.	Explanation	Yes
Reason:	Fall 2009	Group 3 is	smaller than Group 3 of previous year,	causing this r	number v